Light is OSRAM

OSRAM

OTi DALI 210/220-240/24 1-4 CH P

24 V DALI Constant Voltage LED driver Dimmable range 0/0,1% - 100%

Benefits

Long lasting and high reliability.

From 1 to 4 channels to arbitrarily distribute the power. Suitable for installation under sunlight.

IP66/IP67 Salt mist resistant and DC functionality. AstroDim functionality for automatic turn on/off.

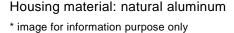
Applications

In building facades, cruise ships, luminous signage, public squares and architecture lighting.

Suitable for indoor and outdoor SELV installation.

Approvals

When not printed on product label, they are under evaluation.



L	330 mm	Total length
L1	320 mm	Interaxis spacing
В	69 mm	Width
Н	37 mm	Height



Product Features

- 1 to 4 DALI addressable channels
- Lamp Failure detection
- Suitable for Class I luminaires
- Smart Power Supply
- SELV, Uout: 24.7 V
- Wide ta range -30...+60 °C
- Driver with output power range to 210 W
- Overload/Over temperature and Short circuit protection
- Tc max = 85 °C

- AstroDim functionality
- Dimmable via DALI interface
- Very low min dimming level: 0.1%
- High level surge protection: up to 6 kV (L-N), 8 kV (L/N-PE)
- Mains voltage: 220–240 Vac / 176–276 Vdc
- 50'000 h lifetime at Tc **
- 5 years guarantee*
- High IP protection (IP66/IP67)
- Output wire length up to 50 m

Edition: 02 May 2019 Ver: 1.0 Status: Final Page 1/6 Misprints and technical changes expected

^{*10%} cumulated failure, ** 24h = 14h ON 10h Standby

Electrical specification

	Itom	Value	IIn:t	Pomorko
	Item	Value	Unit	Remarks
	Nominal line voltage	220 - 240	V	
	Mains line frequency	0 / 50 / 60	Hz	DC operation with external fuse, e.g. Littelfuse 04773.15MXP
	AC voltage range	198 - 264	V	
υT	DC voltage range	176 – 276	V	
	Nominal current	1,05	Α	Full load, 230 Vac, 50 Hz
	Total Harmonic Distortion (THD)	< 5	%	Full load, 230 Vac, 50 Hz, see graphs
	Power factor λ	> 0,95		Full load, 230 Vac, 50 Hz, see graphs
	ECG Efficiency	93	%	Typical, Full load, 230 Vac, 50 Hz, see graphs
	Power loss in stand-by mode	< 500	mW	230 Vac, 50 Hz
INPUT	Protection class	1		
	Suitable for fixtures with prot. Class	ı		
				Full Load, 240 Vac, Cold Start
	Inrush current	3.7	Α	Duration = 1,7 ms, 50% /50% lpk
	Max. units per circuit breaker:			
	Max. ECG no. on circuit breaker 10 A (B)	7		
	Max. ECG no. on circuit breaker 16 A (B)	11		
	Max. ECG no. on circuit breaker 25 A (B)	17		
	Max. ECG no. on circuit breaker 10 A (C)	7		
	Max. ECG no. on circuit breaker 16 A (C)	11		
	Nominal voltage	24.7	V	
	Voltage accuracy	+/- 5	%	
	Voltage ripple	< 5	%	Ripple / average @ 100 Hz; Full load
OUTPUT	Nominal output power	0 - 210	W	Power factor, harmonics and EMI guaranteed between 80 -
	Trommal output power	0 210	- **	210 W
	Device power loss	18.4	W	Full load, 230 Vac, 50 Hz
	Maximum power	210	W	Smart Power to manage up to Pout_max +25% Full load on one channel only is allowed
	Galvanic isolation	SELV		
	Dimming interface	DALI 2.0		DALI ed. 2 compatible
NG	Dimming range	0.1 – 100	%	
DIMMING	Dimming method	PWM		
	PWM frequency	1	kHz	
	Galvanic Isolation	Basic / Double		Basic DALI to Primary / Double DALI to Secondary
	Ambient temperature range	-30+60	°C	
ENVIRONMENTAL	Max. temperature at Tc test point	+85	°C	Measured on Tc point indicated of the prod label, Ta not exceeded
	Storage temperature range	-40+85	°C	
	Permitted rel. humidity during operation	5 – 85	%	Not condensing
	Surge capability (L vs N / LN vs PE)	6/8	kV	acc to. EN 61547
	Environmental rating	Outdoor		
Ĭ	IP protection class	IP 67, IP 66		
Ē	Mains switching cycles	> 10'000	cycles	@ Ta = 25°C
	Expected ECG lifetime	30'000	h	@ Ta = 60°C, Tc = 85°C and 10% failure rate, always ON
-				@ Ta = 60°C, Tc = 85°C and 10% failure rate,
		50'000	h	14 h ON and 10 h stand-by per day
		l		14 II ON and 10 II stand-by per day

	No-load proof	Yes		
	Overheating protection	Yes		Auto recovery
	Overload protection	Yes		Auto recovery + Smart Power
	Short-circuit protection	Yes		Auto recovery
	Type of connection	Cables		
	Height	37	mm	
တ	Length	330	mm	Overall including fixing brackets
DIMENSIONS	Width	69	mm	
SNE	Casing material	Aluminium		
I W	Mounting hole spacing, length	320	mm	On two side

Protection

Over temperature, Overload, Short-circuit, open-circuit. Reversible!



Full load on one channel only is allowed.

	Colour L, N and PE	Blue, Brown and		
	50.00. 2, 11 0.10 1 2	Green/Yellow		
INPUT	Cable cross selection	1.0	mm2	H05RN-F 3G1.0 mm²
N P	Wire preparation length	90	mm	Overall unsheathed
	Wire peeling length	10	mm	
	Lead length	300	mm	
	Colour + and -	Orange, Blue &		(+) 24 V x 2 (Orange)
		and Light Purple /		(-) CH1 x 1 (Blue)
		Orange, Black and		(-) CH2 x 1 (Light Purple)
5		Purple		(-) CH3 x 1 (Black)
OUTPUT				(-) CH4 x 1 (Purple)
٥	Cable cross selection	1.5	mm2	H07RN-F/3x1.5 mm ²
	Wire preparation length	90	mm	Overall unsheathed
	Wire peeling length	15	mm	
	Lead length	300	mm	
	Colour DALI cable	Black and Black		
S S	Cable cross selection	1.0	mm2	H05RN-F/2x1.0 mm ²
DIMMING	Wire preparation length	90	mm	Overall unsheathed
a	Wire peeling length	10	mm	
	Lead length	300	mm	

Led wire length

The wire length from the ECG to the LED module at full load can reach 50 m.

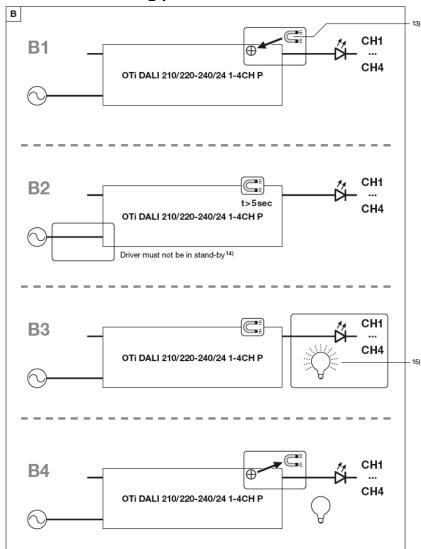
Some combinations of cable length / section don't allow full power output. See below table for reference.

Choose a proper wire section to ensure that the LED module input voltage is at least 23 V.

Example with Pout = 210 W connected to only one channel.

		Cable lengths [m] - 24,7V						
		5	10	20	30	40	50	
	0,5	118	60	30	20	15	12	
[mm²]	0,75	178	89	45	30	22	18	
<u>E</u>	1	210	118	60	40	30	23	
	1,5	210	178	89	59	44	36	
section	2,5	210	210	148	100	74	59	
	4	210	210	210	158	118	95	
ole	6	210	210	210	210	178	142	
Cable	10	210	210	210	210	210	210	
	16	210	210	210	210	210	210	

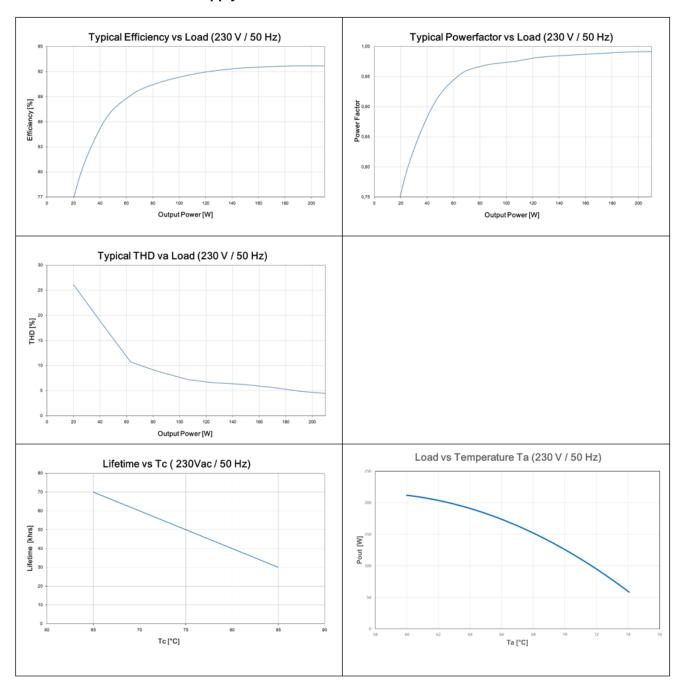
Channel addressing procedure



13) Magnet

15) After 5 seconds load will start blinking, channels are addressed

Edition: 31 May 2019 Ver: 1.0 Status: Final Page 4/6 Misprints and technical changes excepted



Remarks

- Product performances below minimal load condition: the output power is still generated if the load is below the minimum output power, without any safety risk, but performances regarding THD, EMI, etc. are not guaranteed. See typical operation window graph for details.
- Output short circuit protection: short circuit current is limited without damaging the unit. Live short circuit may damage the driver. The short circuit protection is self-restoring.
- Output overload protection: in case of overload (+100%...+125%), the device automatically dims down the output to keep the power within 210 W and let the LED load to warm-up. When the overload exceeds the 125% of maximum nominal output power, the LED load will blink to manifest a fault condition.
- No load operation: do not put a switch between ECG and load.
- Over temperature protection: the driver is protected against temporary overheating, so it automatically dims down when Tc is exceeded. The protection is self-restoring.
- Exit cables: the supplied, internally wired cables cannot be replaced; if the cord is damaged, the LED driver must be replaced.
- Waterproof: the driver is designed for outdoor installation with IP66 / IP67 protection grade. Input and output cables must be connected by means of a sealed cable clamp.

Standards

Ordering information

EN 61347-1

EN 61347-2-13

FN 55015

EN 61547

EN 61000-3-2

EN 61000-3-3

EN 60598-1

EN 62384

Product name	EAN 10	EAN 40	Pieces / Box	Pieces / Shipping carton
OTi DALI 210/220-240/24 1-4Ch P	4062172032087	4062172032094	1	6

OSRAM GmbH

Head Office: Parking 33 85748 Garching, Germany Phone +49 89 6213-0

+49 89 6213-XXXX www.osram.com

